DIN RAIL / PANEL MOUNT, AVERAGE RMS



Single Element - .79" Window 0.5 to 50 AAC Input Range



Two Element - .26" Window 0.5 to 30 AAC Input Range

CR Magnetics has a wide selection of current transformers to extend the range of any part. Contact factory for more information.

The **CR4200** Series, Current Transmitters produce a calibrated 4-20 mADC signal that is proportional to the average RMS input AC current. Designed for multi-point current sensing, these devices provide excellent features in a value package. The output signal is generated from a user supplied 24 VDC power supply within the output current loop.

Applications

Multi-point current sensing and control panels
Remote current sensing
Monitor motor faults
Monitor heating elements
Monitor lighting elements

Features

Relatively low cost 35mm DIN rail or panel mount High Accuracy Easy wiring

Interfaces with most commercially available instrumentation Connection diagram printed on case

Regulatory Agencies

Recognized to meet UL 61010B-1 Constructed to meet CAN/CSA-C22.2, No. 61010-1-2004 Meets requirement of IEC 61010-1 and BS EN 61010-1







E199795

Alavai

All single phase current transducers are available in split core design. Simply put an "S" at the end of the prefix*
I.E. CR4220S-10

* Not UL Recognized

Add suffix for input range

PART NUMBERS						
CR4220(S)	•		Single element with 4 - 20 mADC output (split core design)			
CR4260	•		Two element with 4 - 20 mADC output*			
*Two element transducers are only available in ranges of 0.5 to 30 AAC						

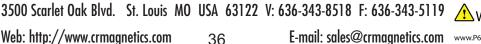
5 - 0-5 AAC

10 - 0-10 AAC 15 - 0-15 AAC 20 - 0-20 AAC 25 - 0-25 AAC 30 - 0-30 AAC 40 - 0-40 AAC

50 - 0-50 AAC

Ranges available up to and including 600 AAC

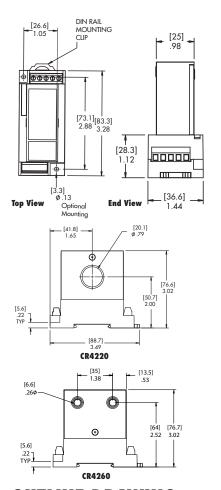


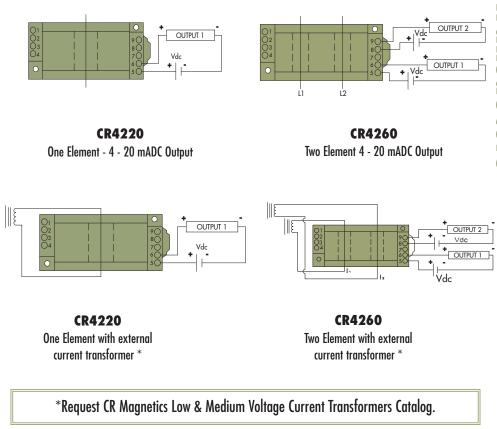


DIN RAIL / PANEL MOUNT, AVERAGE RMS

SPECIFICATIONS

Basic Accuracy:	0.5%	MTBF:	Greater than 100 K
Linearity:	10% to 100% FS	HoursCleaning:	Water-dampened cloth
Thermal Drift:	500 PPM/°C	Output Load:	0 to 300 Ω
Operating Temperature:	0°C to +60°C	Response Time:	250 ms max., 0-90%FS
Installation Category:	CAT II	Relative Humidity:	5% to 95%, Non-Condensing
Vibration Tested To:I	EC 60068-2-6,1995	Supply Power:	Loop Voltage 24 Vdc
Pollution Degree:	2	Compliance Voltage:	16 to 28 Vdc
Insulation Voltage:	2500 VDC	Torque Specs.:	3.0 inch lbs. (0.4Nm)
Altitude:	2000 meter max.	Weight:	0.5 lbs.
Frequency Range:	50Hz - 400 Hz		
Calibration:Average Sensir	ng, RMS Calibrated		





OUTLINE DRAWING

CONNECTION DIAGRAM

NOTE: The building installation must have a switch or circuit-breaker that is in close proximity and within easy reach of the operator. The switch or circuit breaker shall be marked as the disconnecting device for the equipment.



3500 Scarlet Oak Blvd. St. Louis MO USA 63122 V: 636-343-8518 F: 636-343-5119

Web: http://www.crmagnetics.com 37 E-mail: sales@crmagnetics.com